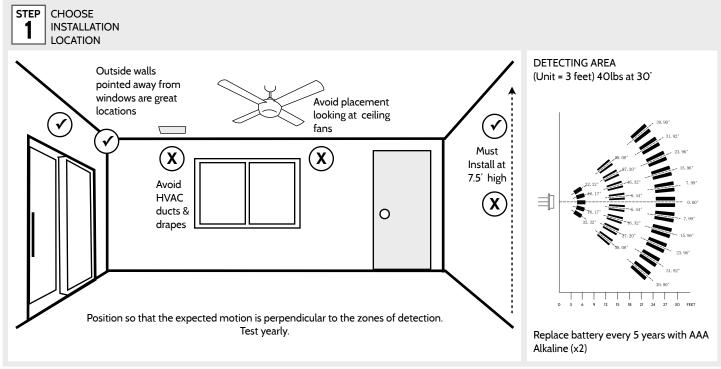
IQ MOTION S-LINE QUICK INSTALL GUIDE





This is a quick guide for experienced installers only. Refer to http://dealers.qolsys.com (login required)

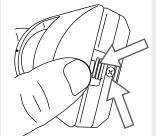
STEP 2

OPEN DEVICE CASING STEP 3 REMOVE BATTERY TABS

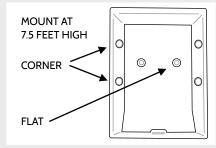
STEP 4

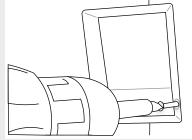
CHOOSE MOUNTING

STEP 5 SECURE ALL HARDWARE









STEP 6

LEARN INTO PANEL



Place your panel in Open and close the case "Auto Learn" mode to "tamper" the device



Customize name and settings as desired and and touch "ADD"





Document#: IQM-SQG-04-18 Revision#: 4/20/18 Issue Date: APR 2018 Qolsys Part #: QS1231-840



us Equipment BP21056 Qolsys Inc. proprietary.

Reproduction without permission is not permitted.

FCC ID: 2AAJXQS1200

IC: 11205A-QS1200

GOT QUESTIONS? CONTACT TECH SUPPORT TechSupport@Qolsys.com

This device complies with part 15 of the FCC Rules. Operation is subject to the following two conditions: (1) This device may not cause harmful interference, and (2) this device must accept any interference received, including interference that may cause undesired operation. Changes or modifications not expressly approved by the party responsible for compliance could void the user's authority to operate the equipment.